

Looking to Renovate or Reposition Your Community?

From concept to completion, count on one convenient point of contact to deliver high-impact aesthetics backed by outrageous service at every step of the design process – including logistics, delivery and installation.



How it works

Step 1 Kickoff

Step 2 Understanding Your Vision

Step 3 Design Concept, Space Plan & Budget

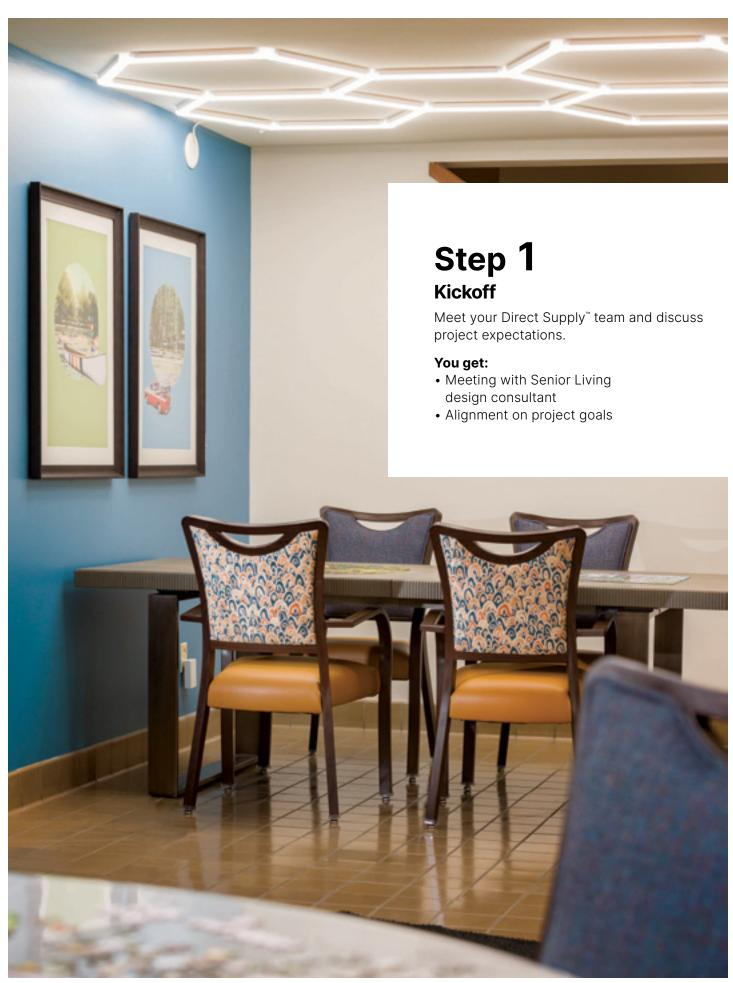
Step 4 Design Presentation


Step 5 Design Documentation

Step 6 See the Transformation









Understanding your Vision

Choose between 2 different options to align on your community's vision.

In Person Site Walk

You get:


- Guided walkthrough with your interior designer
- On-site space programming discussion

-OR-

Holobuilder Virtual Site Walk

You get:

- Holobuilder kit delivery to your community
- Staff-assisted 360-degree space imaging
- Designer consultation call for space programming



Step 3

Design Concept, Space Plan & Budget

Developed by your design consultant to outline furnishings placement and costs so there are no surprises.

You get:

- Design concept statement
- Access to 200+ Senior Living brands, including Maxwell Thomas® furnishings
- Budget outline by area
- Space plans created in AutoCAD
- Estimated delivery and installation costs


Concept Narrative

Align on programming needs, project goals and design direction


CONCEPT STATEMENT

ABC Senior Living, located in Southlake, Texas, is renovating their Assisted Living third floor. The design will transform the outdated spaces with a balance of light neutrals, warm grays and clean, crisp white trim to produce a bright, revitalized space. Rich navy hues, lively oranges and ruby red tones will pop against the neutral backdrop, giving the community a timeless and classic elegance. By blending modern organic and geometric patterns with a historic furniture piece like a classic wingback chair, the design will create a lively yet comfortable environment with a hill-country feel for all residents and family to enjoy.



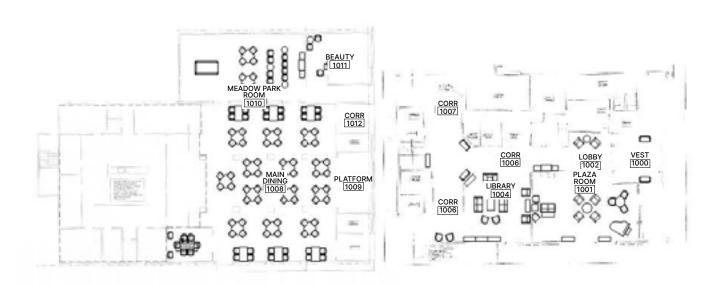






Furniture Space Plans

Create room-by-room furniture layouts



Budget Estimate

Provide budgetary estimate for furniture, artwork, window treatments, accessories, interior signage, delivery and installation

Project: Project #: Date:	DIRECT
Revised:	SUPPLY
	DE COFFEI.
FF&E Budget Estimate Su	mmary
TT GE Baaget Estimate ou	illiliai y
ROOM NAME	BUDGET TOTAL
100C CORRIDOR	\$1,170.00
100L LOBBY	\$4.480.00
100S CORRIDOR	\$4,100.00
102 PRIVATE DINING	\$7.010.00
103 DINING	\$22,960.00
104 WAITING/DINING	\$12 220 00
106 GREAT HALL	\$15.840.00
109 SALON	\$3,230.00
135 RECEPTION	\$430.00
136 OFFICE A	\$2,230.00
137 OFFICE B	\$2,230.00
138 NURSE	\$210.00
140 STAFF	\$1,340.00
141 MAINTENANCE	\$1,220.00
147A DIETARY	\$210.00
150 TOILET	\$200.00
154 STAFF STG	\$730.00
2 STAIR	\$1,590.00
200 LANDING	\$5.570.00
200 SPA	\$460.00
200S CORRIDOR	\$1,180.00
202 ACCESSORY STORAGE	\$17,620.00
203 ACTIVITY	\$11,190.00
DINING PATIO	\$7,910.00
GREAT HALL PATIO	\$5,180.00
LOBBY PATIO	\$4,350.00
MODEL ROOM	\$6,490.00
WAITING/DINING PATIO	\$5,110.00
ARTWORK PACKAGE PLACEHOLDER	\$13,180.00
SOFT GOODS PACKAGE PLACEHOLDER	\$17,500.00
	<u>'</u>
	Sub-Total: \$177,140.00
	Delivery: \$15,950.00
	Installation: \$31,880.00
	Approx Tax: \$14,390.00
	TOTAL*: \$239,360.00
* The budget estimate includes pricing for the purchase and procurement of logistics are included. This budget estimate is valid for the 2019 calendar year	

 Sub-Total:
 \$177,140.00

 Delivery:
 \$15,950.00

 Installation:
 \$31,880.00

 Approx Tax:
 \$14,390.00

 TOTAL*:
 \$239,360.00



Design Presentation

Present design at Direct Supply campus or over video conference



DINING/ACTIVITIES



Design Presentation

Present design at Direct Supply campus or over video conference

STAFF OFFICES




COVERED TERRACE



Present design at Direct Supply campus or over video conference

SALON

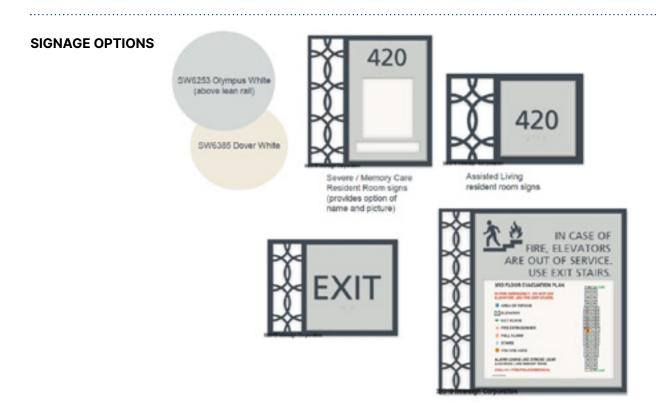


ARTWORK




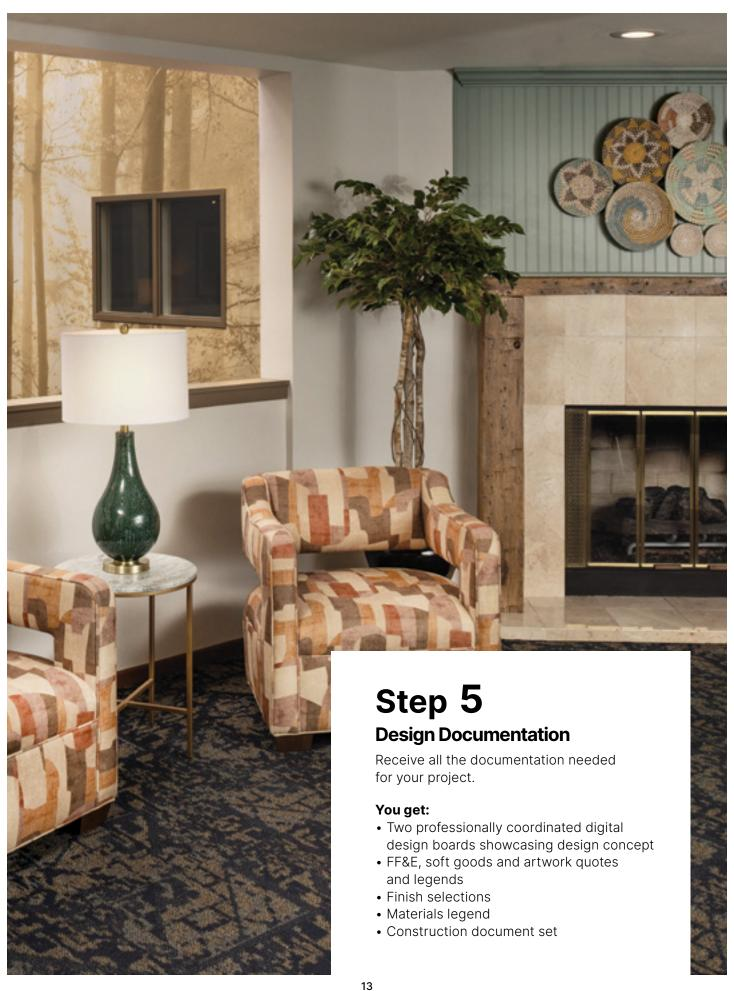
Design Presentation

Present design at Direct Supply campus or over video conference



WINDOW TREATMENTS






Digital Design Boards

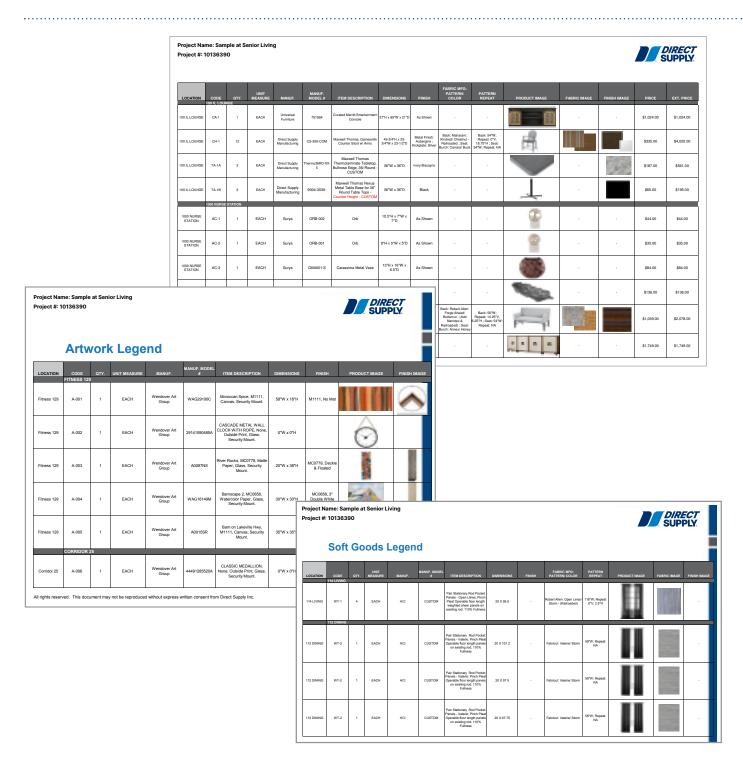
Two 12" x 18" design boards





Legends

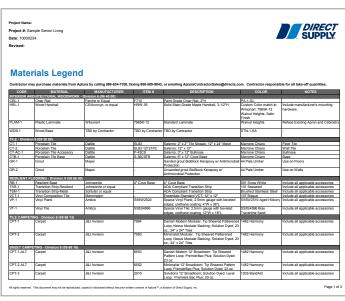
Provide legend documentation for furniture, window treatments, artwork, signage and accessories

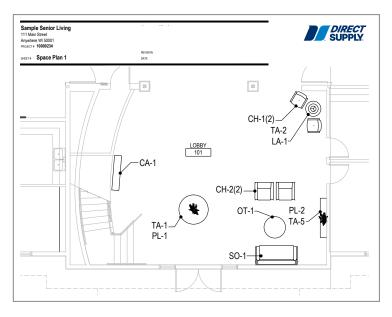


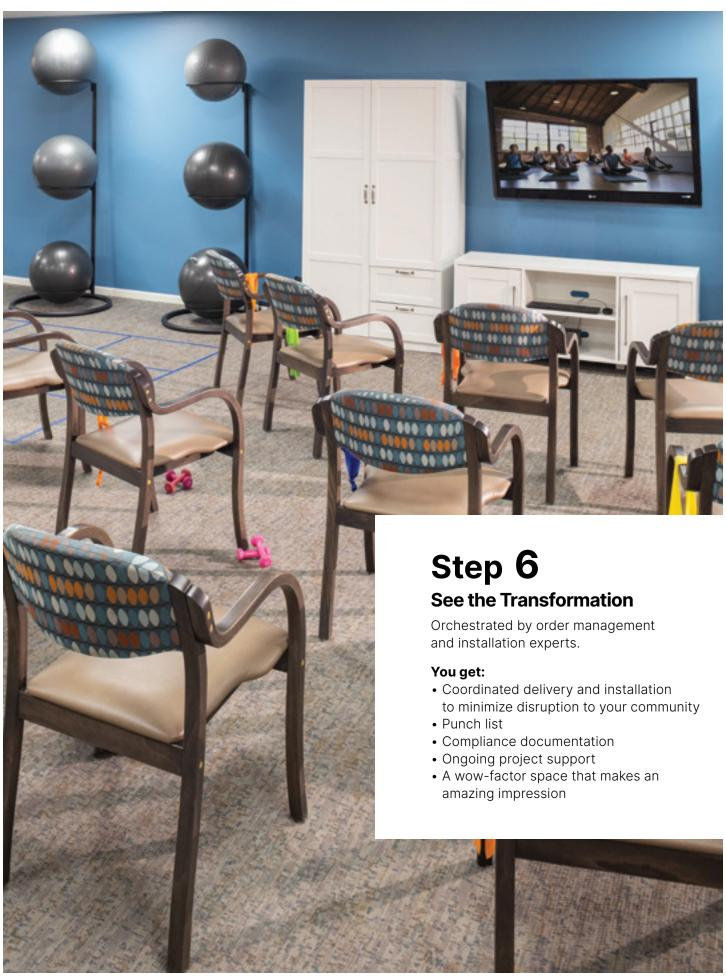
Procurement Documentation

Produce finalized service agreement and documentation to execute design



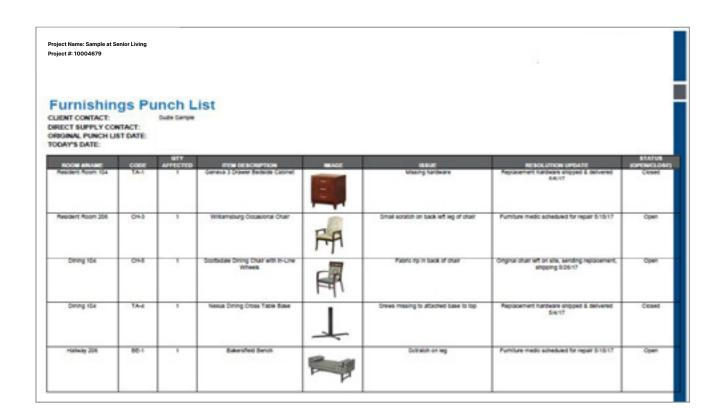






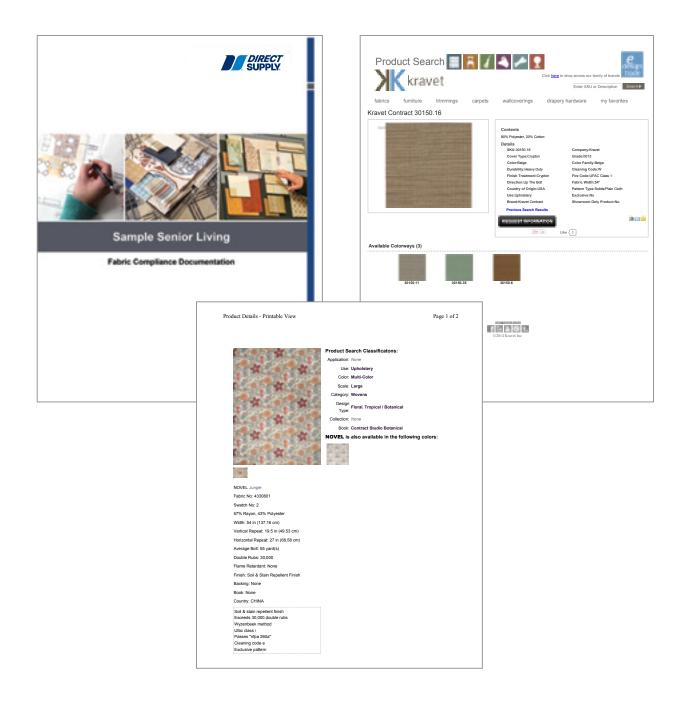
Punch List

Produce fulfillment punch list after installation



Fabric Compliance Documentation

Generate electronic compliance documentation of warranty information, fabric flame spreads and cleaning instructions



Count on our experienced team

35+ years of Senior Living experience

60+ partners ready to fulfill your project



200+ furnishings brands, including Maxwell Thomas® furnishings

300+ design projects completed per year







Let's get started

Project scope discussion

- Budget and timeline direction
- Materials and finish needs
- Floor plans
- Define deliverables

Professional services contract review

• Outlines scope of services and overall relationship

Executed contract

• All parties sign so work can begin

Project kick-off call

- Team introductions
- Design vision alignment
- Scheduling



Ready to start your transformation?

Visit directsupply.com/impressions or call 1-800-893-7222 to learn more.

